



Source: Refinitiv

Market data	
EPIC/TKR	INC
Price (p)	17.0
12m High (p)	18.0
12m Low (p)	9.5
Shares (m)	64.5
Mkt Cap (£m)	11.0
EV (£m)	10.6
Free Float	36%
Market	AQSE Growth

#### Description

Incanthera is a specialist oncology company that offers two distinct programmes. The initial focus is on a value-added proprietary formulation sun cream, Sol, that prevents skin cancers. It also owns a novel, targeted, drug delivery platform to deliver cytotoxic warheads directly to cancer cells, in the expectation of improving clinical outcomes, with fewer side effects.

Company information			
Exec. Chairman	Tim McCarthy		
CEO	Simon Ward		
COO	Pawel Zolniercyk		
CFO	Laura Brogden		
	+44 161 817 5005		

www.incanthera.com

Key shareholders	
Directors	9.3%
North West Fund	26.6%
Immupharma plc	15.4%
University of Bradford	12.3%
Diary	

Jun'21 2021 final results

Analyst	
Martin Hall	020 7194 7622
	mh@hardmanandco.com

INCANTHERA

# Solid progress since listing

Incanthera (INC) is a spin-out from the Institute of Cancer Therapeutics (ICT) at the University of Bradford to exploit development opportunities generated by ICT. This has provided the company with its core pro-drug delivery platform technology, to which additional technologies/products have been acquired, all focused on producing better clinical outcomes for cancer patients. With the new capital raised when it listed on the Aquis Growth Exchange in February 2020, INC has further advanced the development of its refined Sol formulation towards the point where it can be out-licensed to a partner for commercialisation.

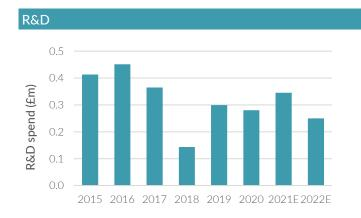
- Strategy: INC is a specialist oncology company using a novel pro-drug approach to deliver cytotoxic warheads directly to tumour cells. It intends to develop drugs to a suitable valuation inflection point and then out-license them for latestage trials, in return for development milestones and royalties.
- Interims: 1H'20 has been characterised by careful control of the corporate overhead allowing resources to be focused on the development of Sol. Consequently, SG&A decreased 12% to -£297k (-£338k), while investment in R&D was substantial -£155k (-£0k). Gross cash at 30 June was £433k.
- Sol progress: Solid progress has been made with the development of Sol during 1H'20, with independent studies showing that it permeates the skin at least as well as established commercial products and that it is "non-irritant" in sensitivity tests, which means that it is both comfortable and safe to use topically.
- Risks: Investments in small, early-stage pharmaceutical companies carry a significant risk, and additional capital will be required for future expansion of clinical programmes. This additional capital may come from commercialisation of Sol, and/or INC may need to raise more capital in the future.
- Investment summary: INC offers distinct technology with the potential to attract the attention of the majors, especially given management's strategy to out-license products early. The early focus has been on the patent-protected, value-added, sun cream, which represents a relatively quick and low-risk cosmetics project. The current EV suggests that there is good upside potential when comparing INC with a group of UK-listed peers working in the same field.

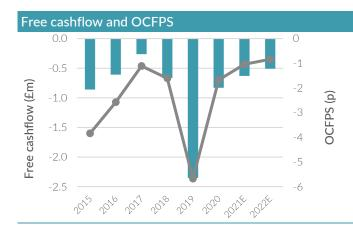
Financial summary and	valuation					
Year-end Mar (£000)	2017	2018	2019	2020	2021E	2022E
Sales	0	603	0	0	0	0
SG&A	-676	-1,223	-1,337	-683	-526	-473
R&D	-365	-143	-299	-250	-345	-250
EBITDA	-954	-864	-1,879	-1,091	-757	-612
Underlying EBIT	-1,075	-984	-2,012	-1,226	-891	-743
Reported EBIT	-1,075	-984	-2,012	-1,226	-891	-743
Underlying PBT	-1,075	-984	-2,012	-1,226	-891	-743
Statutory PBT	-1,075	-984	-2,012	-1,226	-891	-743
Underlying EPS (p)	-4.0	-2.3	-4.8	-2.3	-1.3	-1.1
Statutory EPS (p)	-4.0	-2.3	-4.8	-2.3	-1.3	-1.1
Net cash/(debt)	88	143	176	392	120	-382
Equity issues	309	1,021	2,398	1,168	350	0

Source: Hardman & Co Life Sciences Research

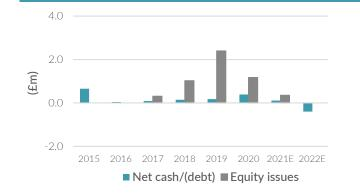
# HARDMAN&CO.

#### Incanthera





- R&D spend has been modest to date, aligned closely to the financial resources of the group, and does not allow for the unknown research costs by the universities, which are mostly grant-funded.
- INC's resources are being directed towards progressing Sol to a stage that is ready for commercialisation.
- Development of the earlier-stage pipeline will require further funding, which could come from any Sol upfront payments and/or a capital increase.
- ► The company has been operating with relatively modest financial resources to date.
- INC will be cash burn for the foreseeable future, as it pushes forward with its R&D programmes.
- The level of R&D investment will be dependent on the generation of new funds.
- Forecasts do not allow for any out-licensing income from its drug programmes.



Net cash/(debt and equity issues

- ► Total funds raised since inception are £7.4m for development and working capital, or £9.0m including some acquisitions made for shares.
- ► At 30 September 2020, INC had gross cash of £433k, and no financial liabilities (debt or leases).
- The company has a current cash runway until June 2021.

Source: Company data; Hardman & Co Life Sciences Research



# Interim 2021 results

Following a successful listing on the growth market of the Aquis Exchange (AQSE) in February 2020, INC has just released its results covering the trading period for the first half of fiscal 2021.

#### Key operational features

- Permeability study: An independent study run by the School of Pharmacy, University of London, demonstrated that INC's revised formulation of Sol permeated the skin better than four comparator products. In addition, the bioavailability (blood levels) exceeded those achieved following oral delivery.
- Sensitisation study: In September, an independent study run by XCellR8 Ltd, demonstrated that INC's Sol formulation was "non-irritant" in an *ex vivo* model of human skin, an important observation for any product that is intended for topical application.
- ▶ **Patent filing:** In July, INC announced that it has filed a new patent application covering the use of its novel technology in Sol. In the event that this patent is granted, IP protection would be extended to 2041.

### Key financial features

- Operating costs: Management has focused the company's limited resources on the further development of Sol towards commercialisation and value-inflection points.
- SG&A: Underlying administrative costs in 1H'21 decreased by 12% to -£297k (-£338k), despite the increased costs normally associated with being a listed company, highlighting the careful management of costs.
- ▶ **R&D:** In order to progress Sol closer to commercialisation, INC commissioned the two aforementioned development studies, resulting in R&D investment spend of -£155k (-£0k), which was £30k higher than anticipated.
- Subscription: At the time of its IPO, INC entered into subscription agreements with Immupharma (IMM.L) and its Chairman to subscribe for additional shares in the company. The subscriptions were completed at the end of September 2020, raising an additional £350k for working capital purposes. Following the issue of new shares, IMM has increased its shareholding in the company to 15.35%.
- Net cash/debt: At 30 September, INC had gross cash of £433k on its balance sheet and no debt.

Interim results summary – actual vs. expectations						
Half-year-end Sep. (£000)	1H'20 actual	1H'21 actual	Change CER	1H'21 forecast	Delta ∆	
Sales	0	0	-	0	-	
SG&A	-338	-297	-12%	-320	+23	
Share-based costs	-147	-19	-	-10	-9	
R&D	0	-155	-	-125	-30	
Underlying EBIT	-485	-471	+42%	-455	-16	
Gross cash	628	433	-	*400	-	
Net cash/(debt)	628	433	-	*400	+33	

\*Adjusted for the share Subscription on 29 September 2020 Note: numbers may not add up exactly due to rounding Source: Hardman & Co Life Sciences Research



# Sol development update

### Background

In 2018, INC entered into a product development and licensing agreement with Limeway Pharma Design, an expert company in the topical formulation design of dermatological products. Through this, INC acquired Sol, which has the potential to be developed as both a cosmetic and a drug. Initially, it is being developed as a skin cream, preventing the progression of sun-damaged skin (solar keratoses) to skin cancer.



Source: Incanthera annual report 2020

#### The opportunity

The active ingredient for Sol, given orally, is known to prevent the onset of suninduced skin cancers. Incanthera has incorporated this compound into its proprietary formulation technology to produce a drug that can be applied topically. During 2019, in independent proof-of-principle studies using human skin penetration models, INC had demonstrated that its original formulation of Sol exceeded the bioequivalence test compared with oral dosing and was suitable for the prevention of actinic keratosis and skin cancer when applied topically. As such, Sol is a potentially high-value product accessing a multi-billion-dollar market.

### Skin permeation study

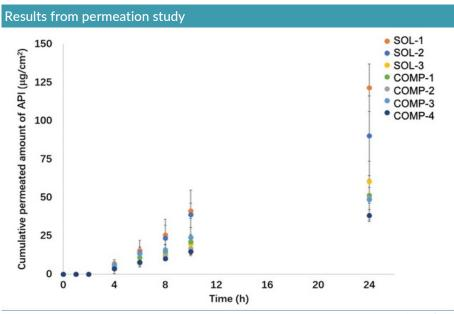
During 1H'20, INC has continued to further progress the development of Sol in line with its strategic goals. Results from an independent study commissioned with and run by the University College of London School of Pharmacy (SoP), demonstrated that the active ingredient in a refined formulation of Sol permeated the skin better than a number of comparator products.

The following graphic shows that Sol delivered a greater permeation of the active ingredient at a number of time points compared with that achieved with four other commercially available products. The difference was statistically significant (p<0.05) at 24h.

This permeation study used the same human skin penetration model to that used in the previous bioequivalence study comparing topical versus oral administration. Consequently, these new data also reaffirmed that INC's refined formulation of Sol also exceeds bioequivalence.

Sol is a topical formulation of orally active drug against solar keratosis





Source: Incanthera

#### Skin sensitivity study

Also during 1H'20, a study commissioned with and conducted by XCellR8 demonstrated that INC's refined formulation of Sol was found to be "non-irritant" using an *ex vivo* human skin model, an essential test that must be passed for any topical product.

XCellR8 Ltd, in collaboration with Cutest Ltd (a contract research organisation (CRO) with particular expertise in clinical trials using topical applications), has previously demonstrated a very good correlation between results using the methodology of this study and those obtained in clinical mildness studies.

In this study, the "non-irritancy" was found to be at least comparable with baby sun protection products tested previously. Sol scored better than the baby products which had an irritancy level described as "very mild".

#### Extending the IP

In July, INC announced that it had filed a new patent application covering the use of its novel technology in Sol for the prevention and treatment of solar keratosis and related cancers of the skin. In the event that this patent is granted, IP protection would be extended to 2041.

#### Summary

Significant progress has been achieved during 1H'21 with the development of INC's refined version of Sol, highlighting the potential value of this asset. The exemplary penetration of Sol into the skin, from where it can deliver the required bioequivalence of active ingredient known to be clinically effective, has been supported by the "non irritancy" outcomes from the sensitivity study showing that the topical application of Sol onto human skin is both comfortable and safe.



# **Financial forecasts**

- ► **Financial history:** Since incorporation, INC has raised a total of £9.0m, including equity issued in exchange for acquired IP.
- R&D: Investment in R&D is being highly targeted towards the strategic goal to progress Sol to a point where it is ready for commercialisation, which would represent a significant value-inflection point.
- ► Cash runway: Focused R&D spend coupled with careful control of the corporate overhead during fiscal 2021 suggest that the company will have a cash runway until June 2021. More funds will be needed thereafter to progress other products in the pipeline, which could come from either commercialisation deals and/or equity issues.
- ▶ Valuation: INC is trading on an EV of £10.6m. Since our latest report in June, the group of seven AIM-listed peers developing new drugs in the field of cancer have seen significant increases in valuations, with the average EV currently £59.4m (range £6.4m-£173.3m), and a median of £53.0m. The relative EV of these UK companies to the EV of INC is in the range of 0.6x to 16.3x, with an average of 5.6x, suggesting that there is good upside potential in the event that INC delivers on its stated corporate strategy.

Summary of financial sta	atements					
Year-end Mar (£000)	2017	2018	2019	2020	2021E	2022E
Profit & Loss						
Sales	0	603	0	0	0	0
COGS	0	-189	-106	0	0	0
SG&A	-676	-1,223	-1,337	-683	-526	-473
Share-based costs	-34	-32	-270	-293	-20	-20
R&D	-365	-143	-299	-250	-345	-250
Licensing/Royalties	0	0	0	0	0	0
Underlying EBIT	-1,075	-984	-2,012	-1,226	-891	-743
Exceptional items	0	0	0	0	0	0
Statutory EBIT	-1,075	-984	-2,012	-1,226	-891	-743
Net financials	0	0	0	0	0	0
Underlying PBT	-1,075	-984	-2,012	-1,226	-891	-743
Statutory PBT	-1,075	-984	-2,012	-1,226	-891	-743
Tax liability/credit	120	41	24	98	72	50
Underlying net income	-955	-943	-1,988	-1,128	-818	-693
Underlying basic EPS (p)	-4.0	-2.3	-4.8	-2.3	-1.3	-1.1
Statutory basic EPS (p)	-4.0	-2.3	-4.8	-2.3	-1.3	-1.1
Balance sheet						
Share capital	10	19	25	1,217	1,217	1,217
Reserves	175	217	979	-3	-471	-1,165
Loans & borrowings	0	0	0	0	471 0	1,105
less: Cash & deposits	88	143	176	392	120	-382
Invested capital	97	93	828	822	626	434
	,,	,0	020	011	020	101
Cashflow						
Underlying EBIT	-1,075	-984	-2,012	-1,226	-891	-743
Non-cash items	155	152	403	428	154	151
Change in working capital	539	113	-784	-60	19	16
Company op. cashflow	-381	-719	-2,393	-858	-718	-576
Capital expenditure	0	-8	, 0	0	0	0
Equity issues	309	1,021	2,398	1,168	350	0
Change in net debt	45	55	33	216	-272	-502
-						
Opening net cash/(debt)	43	88	143	176	392	120
Closing net cash/(debt)	88	143	176	392	120	-382
			Source: Har	dman & Co I	ifa Science	Pesearch

Source: Hardman & Co Life Sciences Research



# **Company matters**

## Registration

Incorporated in the UK with company registration number 11026926

Registered Office: 76 King Street Manchester M2 4NH

+44 161 817 5005 www.incanthera.com

# **Board of Directors**

Board of Directors			
Position	Name	Remuneration	Audit
Executive Chairman	Tim McCarthy		
Chief Executive Officer	Simon Ward		
Non-executive director	Alan Warrander	С	С
			C = chair

Source: Corporate website

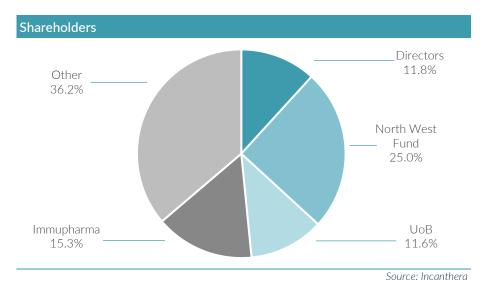
#### Senior management

Senior management					
Position	Name				
СОО	Pawel Zolnierczyk				
CFO	Laura Brogden				
Head of Communications	Suzanne Brocks				
		C	0	4	1

Source: Corporate website

### Share capital

At 5 December 2020, there were 64,544,121 Ordinary shares of 2p in issue. In addition, there are 9,584,447 options and warrants outstanding.



#### Incanthera



# Disclaimer

Hardman & Co provides professional independent research services and all information used in the publication of this report has been compiled from publicly available sources that are believed to be reliable. However, no guarantee, warranty or representation, express or implied, can be given by Hardman & Co as to the accuracy, adequacy or completeness of the information contained in this research and they are not responsible for any errors or omissions or results obtained from use of such information. Neither Hardman & Co, nor any affiliates, officers, directors or employees accept any liability or responsibility in respect of the information which is subject to change without notice and may only be correct at the stated date of their issue, except in the case of gross negligence, fraud or wilful misconduct. In no event will Hardman & Co, its affiliates or any such parties be liable to you for any direct, special, indirect, consequential, incidental damages or any other damages of any kind even if Hardman & Co has been advised of the possibility thereof.

This research has been prepared purely for information purposes, and nothing in this report should be construed as an offer, or the solicitation of an offer, to buy or sell any security, product, service or investment. The research reflects the objective views of the analyst(s) named on the front page and does not constitute investment advice. However, the companies or legal entities covered in this research may pay us a fixed fee in order for this research to be made available. A full list of companies or legal entities that have paid us for coverage within the past 12 months can be viewed at <a href="http://www.hardmanandco.com/legals/research-disclosures">http://www.hardmanandco.com/legals/research-disclosures</a>. Hardman may provide other investment banking services to the companies or legal entities mentioned in this report.

Hardman & Co has a personal dealing policy which restricts staff and consultants' dealing in shares, bonds or other related instruments of companies or legal entities which pay Hardman & Co for any services, including research. No Hardman & Co staff, consultants or officers are employed or engaged by the companies or legal entities covered by this document in any capacity other than through Hardman & Co.

Hardman & Co does not buy or sell shares, either for their own account or for other parties and neither do they undertake investment business. We may provide investment banking services to corporate clients. Hardman & Co does not make recommendations. Accordingly, they do not publish records of their past recommendations. Where a Fair Value price is given in a research note, such as a DCF or peer comparison, this is the theoretical result of a study of a range of possible outcomes, and not a forecast of a likely share price. Hardman & Co may publish further notes on these securities, companies and legal entities but has no scheduled commitment and may cease to follow these securities, companies and legal entities without notice.

The information provided in this document is not intended for distribution to, or use by, any person or entity in any jurisdiction or country where such distribution or use would be contrary to law or regulation or which would subject Hardman & Co or its affiliates to any registration requirement within such jurisdiction or country.

Some or all alternative investments may not be suitable for certain investors. Investments in small and mid-cap corporations and foreign entities are speculative and involve a high degree of risk. An investor could lose all or a substantial amount of his or her investment. Investments may be leveraged and performance may be volatile; they may have high fees and expenses that reduce returns. Securities or legal entities mentioned in this document may not be suitable or appropriate for all investors. Where this document refers to a particular tax treatment, the tax treatment will depend on each investor's particular circumstances and may be subject to future change. Each investor's particular needs, investment objectives and financial situation were not taken into account in the preparation of this document and the material contained herein. Each investor must make his or her own independent decisions and obtain their own independent advice regarding any information, projects, securities, tax treatment or financial instruments mentioned herein. The fact that Hardman & Co has made available through this document various information constitutes neither a recommendation to enter into a particular transaction nor a representation that any financial instrument is suitable or appropriate for you. Each investor should consider whether an investment strategy of the purchase or sale of any product or security is appropriate for them in the light of their investment needs, objectives and financial circumstances.

This document constitutes a 'financial promotion' for the purposes of section 21 Financial Services and Markets Act 2000 (United Kingdom) ('FSMA') and accordingly has been approved by Capital Markets Strategy Ltd which is authorised and regulated by the Financial Conduct Authority (FCA).

No part of this document may be reproduced, stored in a retrieval system or transmitted in any form or by any means, mechanical, photocopying, recording or otherwise, without prior permission from Hardman & Co. By accepting this document, the recipient agrees to be bound by the limitations set out in this notice. This notice shall be governed and construed in accordance with English law. Hardman Research Ltd, trading as Hardman & Co, is an appointed representative of Capital Markets Strategy Ltd and is authorised and regulated by the FCA under registration number 600843. Hardman Research Ltd is registered at Companies House with number 8256259.

(Disclaimer Version 8 – Effective from August 2018)

### Status of Hardman & Co's research under MiFID II

Some professional investors, who are subject to the new MiFID II rules from 3rd January 2018, may be unclear about the status of Hardman & Co research and, specifically, whether it can be accepted without a commercial arrangement. Hardman & Co's research is paid for by the companies, legal entities and issuers about which we write and, as such, falls within the scope of 'minor non-monetary benefits', as defined in the Markets in Financial Instruments Directive II.

In particular, Article 12(3) of the Directive states: 'The following benefits shall qualify as acceptable minor non-monetary benefits only if they are: (b) 'written material from a third party that is commissioned and paid for by a corporate issuer or potential issuer to promote a new issuance by the company, or where the third party firm is contractually engaged and paid by the issuer to produce such material on an ongoing basis, provided that the relationship is clearly disclosed in the material and that the material is made available at the same time to any investment firms wishing to receive it or to the general public...'

The fact that Hardman & Co is commissioned to write the research is disclosed in the disclaimer, and the research is widely available.

The full detail is on page 26 of the full directive, which can be accessed here: <u>http://ec.europa.eu/finance/docs/level-2-measures/mifid-delegated-regulation-</u> 2016-2031.pdf

In addition, it should be noted that MiFID II's main aim is to ensure transparency in the relationship between fund managers and brokers/suppliers, and eliminate what is termed 'inducement', whereby free research is provided to fund managers to encourage them to deal with the broker. Hardman & Co is not inducing the reader of our research to trade through us, since we do not deal in any security or legal entity.

research@hardmanandco.com

35 New Broad Street London EC2M 1NH

#### +44(0)20 7194 7622

www.hardmanandco.com